

# LTSP50-IR850-60L | DATASHEET

# High power LED spotlights with integrated electronics, ø50mm, IR 850nm





### **SPECIFICATIONS**

#### **Lighting specifications**

Illumination area diameter	(mm) 50	
Number of LEDs		5
Light color, peak wavelength		IR 850nm
Spectral FWHM	(nm)	25
Illuminance, continuos <sup>1</sup>	(klux)	0.04
Irradiance, continuos <sup>1</sup>	(W/m <sup>2</sup> )	213
Illuminance, boosted <sup>1</sup>	(klux)	0.06
Irradiance, boosted <sup>1</sup>	(W/m <sup>2</sup> )	367
Illuminance, strobe <sup>1</sup>	(klux)	0.18
Irradiance, strobe <sup>1</sup>	(W/m²)	686

#### **Mechanical specifications**

Diameter	(mm)	52.0
Thickness	(mm)	75.0
Mass	(g)	250
Clamping system		4x M4 threaded holes
Environment		
Operating temperature	(°C)	0-40
Storage temperature	(°C)	0-50
Operating relative humidity	(%)	20-85, non condensing
Installation		Indoor use only
IP rating		IP67

#### **KEY ADVANTAGES**

**High-power light output** 

**Built-in smart driver** for continuous, boosted and strobe operating modes

Industry standard 5 PIN M12 Connector with PNP/NPN/analog dimming input

10°, 30°, 60°, 120° beam angles

**Optional polarizing and protective filters** 

Compact IP67 design with swivel mounting bracket

**The LTSP series** features high intensity spot lights designed to provide homogeneous light output from various working distances.

#### **Electrical specifications**

Operating mode		Continuous and strobe	
Supply voltage	(V)	24	
Current, continuos	(mA)	450	
Power consumption, contin- uos	(W)	10.8	
Current, boosted	(mA)	900	
Power consumption, boosted	(W)	21.6	
Pear current, strobe	(mA)	2500	
Peak power consumption, strobe	(W)	60	
Min pulse duration	(µs)	3	
Max pulse duration	(ms)	10	
Max duty cycle	(%)	10	
Typical pulse delay	(ns)	300	
Typical jitter	(ns)	10	
		PNP logic input,	
I/O interface		NPN dimming input ,	
		analog dimming input	
Connector		M12 straight plug	
		male connector	
Included cable		not included	

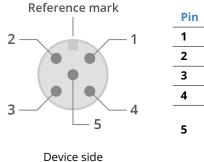
#### Eye safety

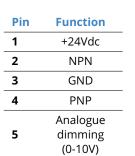
Risk group (CEI EN 62471:2010) <sup>1</sup> At emitting surface. Risk group 2

All product specifications and data are subject to change without notice to improve reliability, functionality, design or other. Photos and pictures are for illustration purposes only. Data are reported by design, actual lens performance may vary due to manufacturing tolerances.



## **CONNECTOR PINOUT**



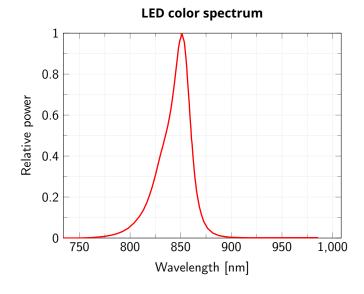


# **COMPATIBLE PRODUCTS**

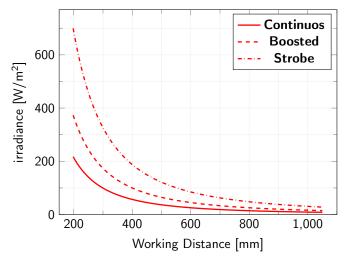
#### Full list of compatible products available here.



A wide selection of innovative machine vision components.



**Irradiance Characteristics** 



All product specifications and data are subject to change without notice to improve reliability, functionality, design or other. Photos and pictures are for illustration purposes only. Data are reported by design, actual lens performance may vary due to manufacturing tolerances.